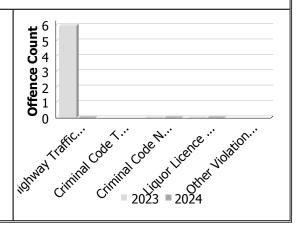
Police Services Board Report for Tecumseh Integrated Court Offence Network January - 2024

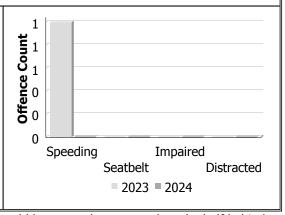
Criminal	Code and	Provincial	Statute	Charges	Laid

Offence Count	January			Year to Date - January			
	2023	2024	% Change	2023	2024	% Change	
Highway Traffic Act	6	0	-100.0%	6	0	-100.0%	
Criminal Code Traffic							
CCC Non-Traffic							
Liquor Licence Act	0	0		0	0		
Other Violations							



Traffic Related Charges

Offence Count		Janua	ary	Year to Date - January			
	2023	2024	% Change	2023	2024	% Change	
Speeding	1	0	-100.0%	1	0	-100.0%	
Seatbelt	0	0		0	0		
Impaired	0	0		0	0		
Distracted	0	0		0	0		



Integrated Court Offence Network data is updated on a monthly basis: Data could be as much as a month and a half behind. **Data Utilized**

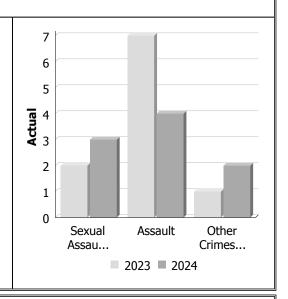
- Ministry of Attorney General, Integrated Court Offence Network
- Integrated Court Offence Network Charge Business Intelligence Cube

Police Services Board Report for Tecumseh Records Management System

March - 2024

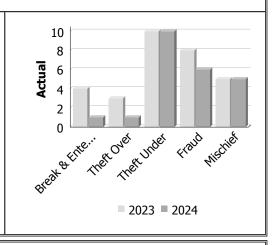
Violent Crime

Violent Crime							
Actual		Marc	ch	Year to Date - March			
	2023	2024	% Change	2023	2024	% Change	
Murder	0	0		0	0		
Other Offences Causing Death	0	0		0	0		
Attempted Murder	0	0		0	0		
Sexual Assault	2	3	50.0%	2	6	200.0%	
Assault	7	4	-42.9%	15	17	13.3%	
Abduction	0	0		0	0		
Robbery	0	0		0	0		
Other Crimes Against a Person	1	2	100.0%	2	3	50.0%	
Total	10	9	-10.0%	19	26	36.8%	




Property Crime

Actual		March			Year to Date - March			
	2023	2024	%	2023	2024	%		
			Change			Change		
Arson	0	0		0	0			
Break & Enter	4	1	-75.0%	9	5	-44.4%		
Theft Over	3	1	-66.7%	8	13	62.5%		
Theft Under	10	10	0.0%	37	34	-8.1%		
Have Stolen Goods	0	0	1	2	0	-100.0%		
Fraud	8	6	-25.0%	25	20	-20.0%		
Mischief	5	5	0.0%	16	16	0.0%		
Total	30	23	-23.3%	97	88	-9.3%		



Drug Crime

Actual	March			Year to Date - March			
	2023	2024	% Change	2023	2024	% Change	
Possession	0	0		0	0		
Trafficking	0	0	-	0	0		
Importation and Production	0	0		0	0		
Total	0	0		0	0		



Clearance Rate

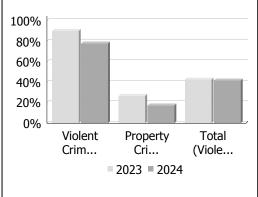
Detachment: 6E - ESSEX COUNTY **Location code(s):** 6E50 - TECUMSEH

Data source date: 2024/04/06

Report Generated by:Pharand, Lise

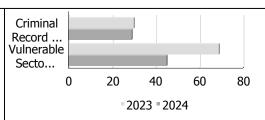
Police Services Board Report for Tecumseh Records Management System March - 2024

Clearance Rate		March		Year to Date - March			
	2023	2024	Difference	2023	2024	Difference	
Violent Crime	90.0%	77.8%	-12.2%	94.7%	76.9%	-17.8%	
Property Crime	26.7%	17.4%	-9.3%	21.6%	14.8%	-6.9%	
Drug Crime							
Total (Violent, Property & Drug)	42.5%	41.7%	-0.8%	37.4%	32.5%	-4.9%	



Criminal Record and Vulnerable Sector Screening Checks

Actual	March			Year to Date - March			
	2023 2024 % 2		2023	2024	%		
			Change			Change	
Criminal Record Checks	30	29	-3.3%	86	69	-19.8%	
Vulnerable Sector Screening Checks	69	45	-34.8%	190	192	1.1%	



Data contained within this report is dynamic in nature and numbers will change over time as the Ontario Provincial Police continue to investigate and solve crime.

Data Utilized

- Major Crimes
- Niche RMS All Offence Level Business Intelligence Cube

Detachment: 6E - ESSEX COUNTY **Location code(s):** 6E50 - TECUMSEH

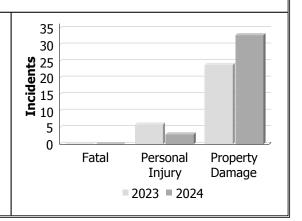
Data source date: 2024/04/06

Report Generated by: Pharand, Lise

Police Services Board Report for Tecumseh Collision Reporting System March - 2024

Motor Vehicle Collisions by Type

Incidents		March			Year to Date - March			
	2023	2024	% Change	2023	2024	% Change		
Fatal	0	0		0	0			
Personal Injury	6	3	-50.0%	13	10	-23.1%		
Property Damage	24	33	37.5%	66	93	40.9%		
Total	30	36	20.0%	79	103	30.4%		



Fatalities in Detachment Area

Inc	Incidents			March				Year to Date - March			
			20)23	2024	% Char	nge	2023	2024	% Change	٦
Motor Vehicle Collision	Fatal Incid	Fatal Incidents		0	0			0	C]
	Alcohol Re	Alcohol Related		0	0			0	C		
Off-Road Vehicle	Fatal Incid	Fatal Incidents		0	0			0	C		
	Alcohol Re	lated		0	0			0	C		
Motorized Snow Vehicle	Fatal Incid	ents		0	0			0	C]
	Alcohol Re	Alcohol Related		0	0			0	0	-]
Persons Killed					March			Year to Date - March			
		2023 202			% Char	200	2023	201	24	% Change	

Persons Killed	March			Year to Date - March			
	2023	2024	% Change	2023	2024	% Change	
Motor Vehicle Collision	0	0	-	0	0		
Off-Road Vehicle	0	0	-	0	0		
Motorized Snow Vehicle	0	0		0	0		

Data Utilized

- SQL online application reporting system OPP CRS 2.3.09
- Collision Reporting System Business Intelligence Cube

Detachment: 6E - ESSEX

Location code(s): 6E50-TECUMSEH

Data source date: 2024/04/09

Report Generated by:Pharand, Lise

PP-CSC-Operational Planning-4300

Police Services Board Report for Tecumseh 2024/Mar

Public Complaints						
Policy	0					
Service	0					
Conduct	0					

Date information collected from Professional Standards Bureau Commander Reports: 2024-04-10 **Data Source**

Ontario Provincial Police, Professional Standards Bureau Commander Reports

- Includes all public policy, service and conduct complaints submitted to the Office of the Independent Police Review Director (OIPRD)

Secondary Employment

P/C Robert Turnbull - CF Army Reserve

Daily Activity Reporting Patrol Hours	
Total Hours	2024/Mar
Number of Cruiser Patrol Hours	4.00
Number of Motorcycle Patrol Hours	0.00
Number of Marine Patrol Hours	0.00
Number of ATV Patrol Hours	0.00
Number of Snowmobile Patrol Hours	0.00
Number of Bicycle Patrol Hours	0.00
Number of Foot Patrol Hours	0.00
Number of School Patrol Hours	0.00

Data source (Daily Activity Reporting System) date: 2024/03/01